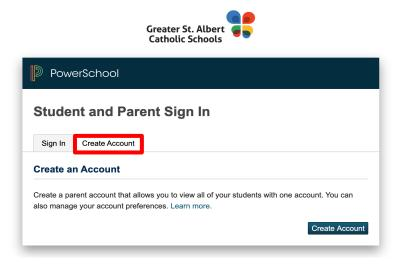
Creating a PowerSchool Parent Portal Account

Welcome to Greater St. Albert Catholic Schools' PowerSchool Parent Portal. This secure website allows parent to access their child's attendance, marks, schedules, and school information.

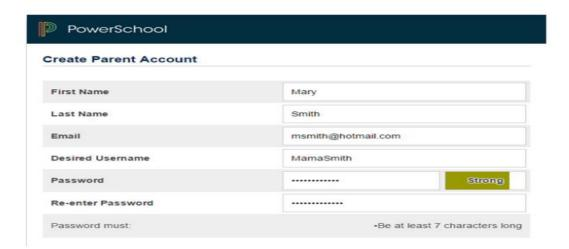
If you already have a parent portal account, there is no need to create a new account just add students to your existing parent portal account by selecting Account Preferences, **Students tab** and click the **Add button**.

To create a new parent portal account, you will need the Access ID and Access Password provided by your child's school. If you have not received this information, please contact the school office.

- 1. Please go to https://gsacrd.powerschool.com/public/home.html
- 2. Select the Create Account tab:



3. Enter your information in the provided fields.



Creating a PowerSchool Parent Portal Account

4. Add each child, then the Parent Access ID and Parent Access Password, and your relationship to them. You can find this information on the Parent Portal letter you should have received from your child's school. *ID and Password are case-sensitive.

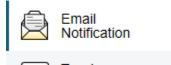
Link Students to Account	
Enter the Access ID, Access Password, your Parent Account	and Relationship for each student you wish to add to
Student Name	John Smith
Access ID	
Access Password	
Relationship	Mother •
2	
Student Name	Jill Smith
Access ID	
Access Password	
Relationship	Mother •

5. You should then receive a message your account has been created:

Powe	erSchool	
Stude	nt and Parer	nt Sign In
Sign In	Create Account	
-	ions! Your new Parent A g your new account.	account has been created. Enter your Username and Passwor
Username	2	
Username Password		

Creating a PowerSchool Parent Portal Account

- 6. Sign In using your Username and Password you have indicated to create the account
- 7. To sign up for Email Notifications please click on the Email Notification ICON



8. To add another child to your Parent account, please select the Account Preferences Icon



Profile Students

Then Click on the Students tab

On the top right you will see the Add button - Add students by entering their Access ID and Access Password provided by your child's school.

Student Access In	formation	
Student Name	John Jr Smith	
Access ID	Smith	
Access Password	•••••	
Relationship	Son	
	Can	cel OK

Press OK and your PowerSchool Parent Portal Account is set up!